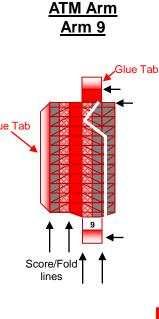


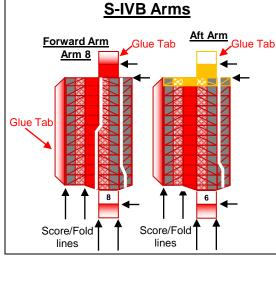
with "mesh" on bottom half.

for mounting to the tower.

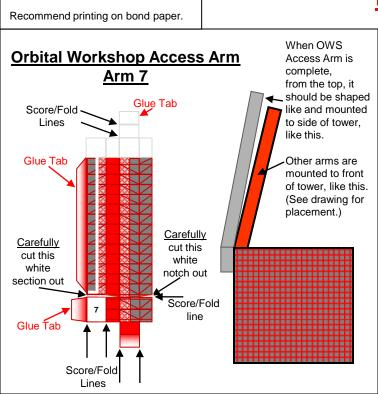
All folds are "mountain" folds.

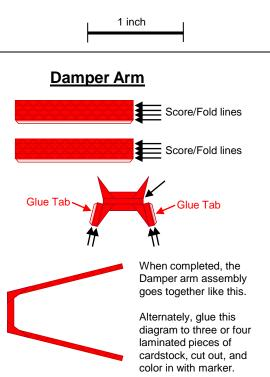
Both ends are "capped" for rigidity and

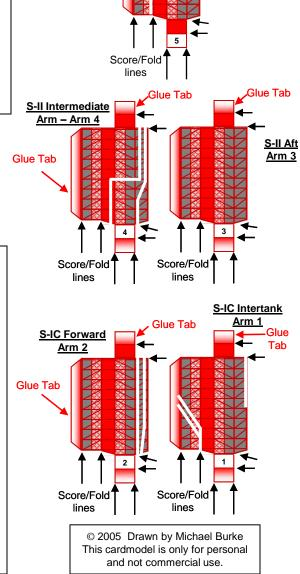




## **PRINT TO BOND PAPER**







S-I & SII Arms

S-II Forward

Glue Tab

## Access Arm Girder, Top Section - Side 1

